ngine Type Cylinder Arrangement Compression Ratio Maximum Power Maximum Torque

Lubrication System Clutch Type Ignition System Starter System

Transmission System

Final Transmission

Liquid-Cooled, 4-stroke, DOHC, 4-valves

In-Line, 2 -Cylinder 249cc

60.0mm x 44.1mm

11.6:1 25.8kW (35.1PS) @ 12000rpm

22.6Nm (2.3kgf.m) @ 10000rpm

Wet Sump Wet, Multiple Disc

Electric

Constant Mesh, 6-speed

Caster Angle

Front Suspension System Rear Suspension System

Front Travel Rear Travel

Front Brake Rear Brake

Hydraulic single disc 110/70R17M/C (54H) Tubeless Front Tyre 140/70R17M/C (66H) Tubeless Rear Tyre Remark

Diamond

95mm

Swingarm

130mm

125mm

Telescopic forks (Inverted)

Hydraulic single disc

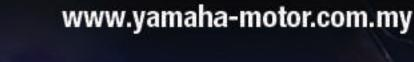
Overall Length Overall Width Overall Height Seat Height

2090mm 755mm 1070mm 780mm 1380mm Wheel Base Minimum Ground Clearance

Wet Weight (Including Full Oil And Fuel Tank) Fuel Tank Capacity Oil Tank Capacity

160mm 2.401

RUSH OF DARKNESS





Revs Your Heart

BIG

MT-25 FIRST EDITION KEY CHAIN WITH Crafted by

ROYAL SELANGOR®





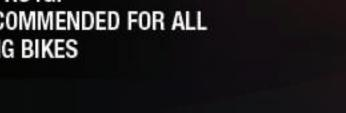






YAMALUBE RS4GP HIGHLY RECOMMENDED FOR ALL YAMAHA BIG BIKES











Kompleks Hong Leong Yamaha, Lot 57, Persiaran Bukit Rahman Putra 3, 47000 Sg. Buloh, Selangor D. E. Sales & Marketing Tel: 03-6157 7011 Fax: 03-6157 7002 Manufacturing Tel: 03-6157 7086 Fax: 03-6157 7131 Tel: 03-6158 6700















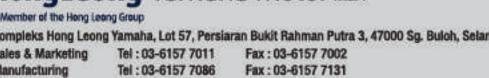














DUAL SLANT POSITION LIGHTS

Predator type dual slant position lights emphasize the next generation MT look with the central mounted LED headlight to ensure bright and superior night riding.

MAIN FEATURES

RUSH OF DARKNESS

Equipped with dual channel ABS system for front and rear brakes provides sure stopping power in all weather conditions.

MT SERIES AND SCOOP & TANK

The legendary MT series air scoop directs air for effective cooling and the refined naked fuel tank gives it the mass forward body design.

RGONOMIC MOTARD

With low seat height, refined fuel tank incorporating sculpted knee area and high mounted handle bar to give it the motard and agile riding position.



SLICK LED TURN SIGNAL -

Slick and lightweight LED signal indicators with hazard lights function even when the ignition switch is off.